PENSION SURVEY RESULTS

Data Analysis for Pensions Taskforce 2.0 2018



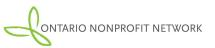


ABOUT ONN

Our Mission: A strong and resilient nonprofit sector. Thriving communities. A dynamic province.

Our Vision: To engage, advocate and lead with – and for – nonprofit and charitable organizations that work for the public benefit in Ontario.

Our Values: Courage to take risks and do things differently. Diversity of perspectives, creativity and expertise to get stuff done. Optimism and determination. Solutions created by the sector, with the sector, for the sector. Celebrating our successes and learning from our experiences. Strength that comes from working together.

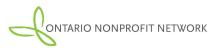


WHO COMPLETED THE SURVEY?

82 organizations
6224 total staff
1396 total regular part time employees (20-30 hrs/week)

COMPOSITION OF CASUAL STAFE **54.9%** orgs had under 20 staff **13.4%** orgs had 20-49 staff 5% orgs had 50-99 staff **2.5%** orgs had 200+ staff **24%** orgs had no staff in this category

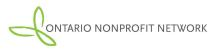
Note: Casual staff is part time/seasonal staff with less than 20 hours of work and coincides with pensions regulation definitions



GEOGRAPHICAL REACH

47.6% Greater Toronto & Hamilton area (including Durham, York and Peel regions), Niagara region

- 19.5% Central Ontario
- 19.5% Southwestern Ontario
- 14.6% Eastern Ontario
 - **11%** Northern Ontario



ORGANIZATION SUBSECTOR

31.7% Social Services

30.5% Health

22% Culture and Recreation

13.4% Development and Housing

11% Multi-sector

9.8% Education and research



BUDGET SIZE

20.7% Under \$299,000
28% Between \$300,000-\$999,999
27% Between \$1-5 million
27% Over \$5 million



GENDER BREAKDOWN

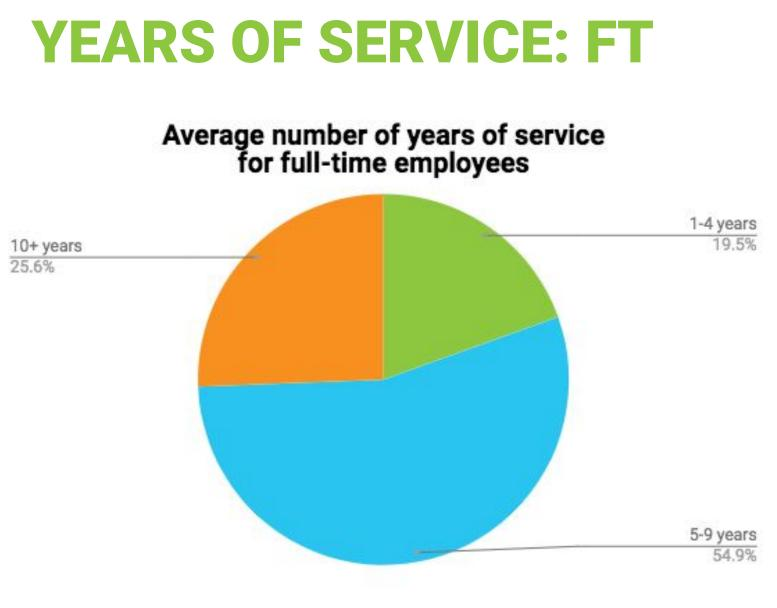
FEMALE	MALE	IDENTIFIED AS OTHER
73% of orgs reported to have 80% or more of staff who identify as female	80% of orgs reported to have less than 20% of staff who identify as male	91% of orgs reported that they had no staff who identified with gender that was neither female or male



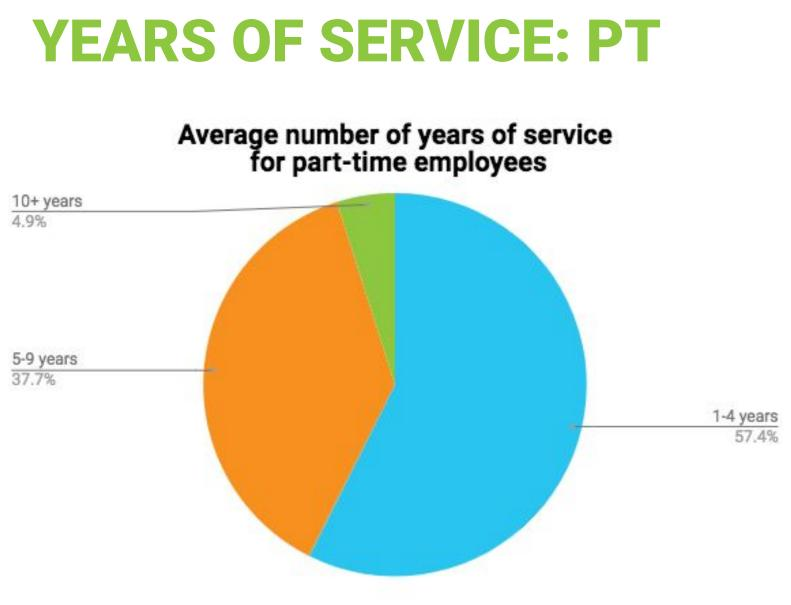
EARNINGS BREAKDOWN

Full-time staff

42% Earn between \$31,000 - \$45,000/year
21% Earn between \$46,000 - \$60,000/year
14% Earn *under* \$30,000/year
14% Earn between \$61,000 - \$79,000/year

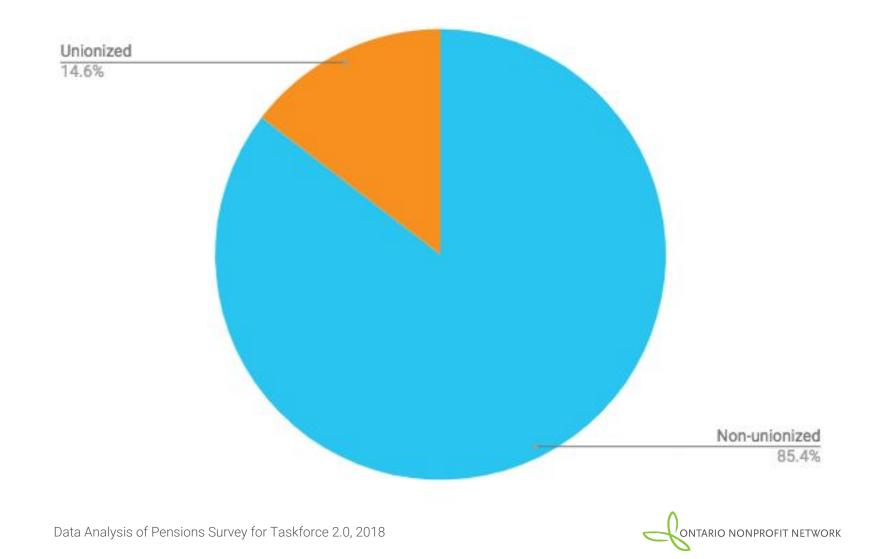


TARIO NONPROFIT NETWORK

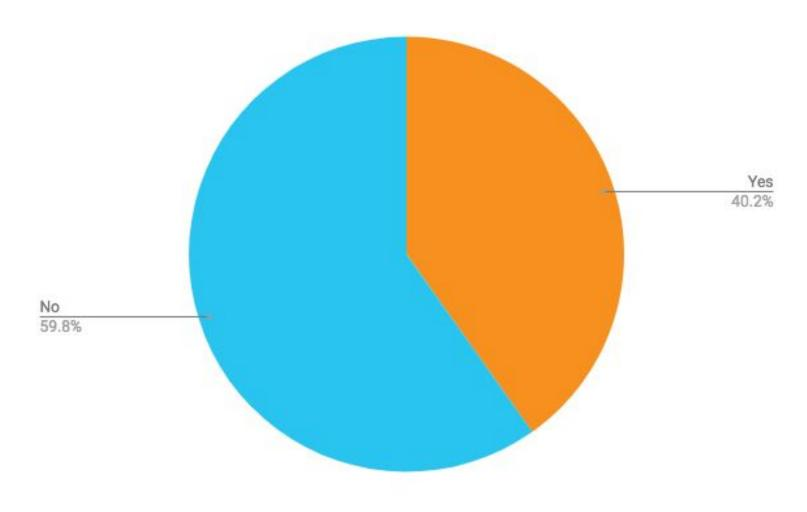




UNIONIZED OR NON-UNIONIZED?

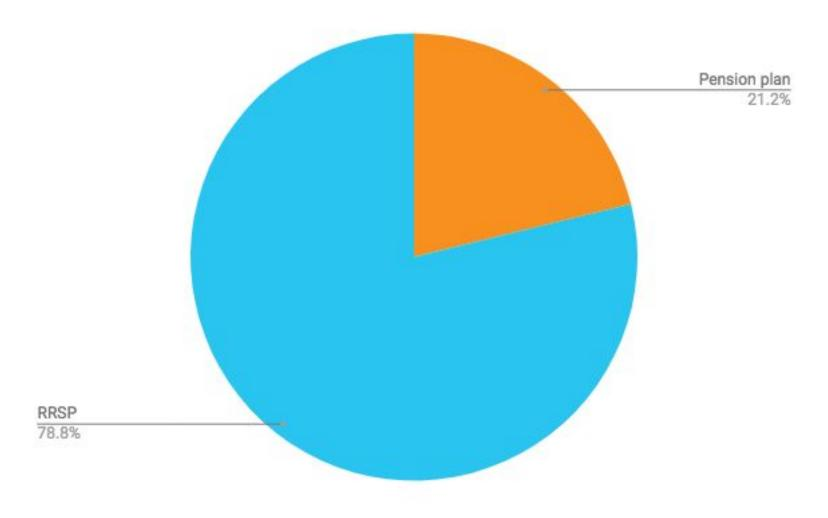


RETIREMENT BENEFITS?



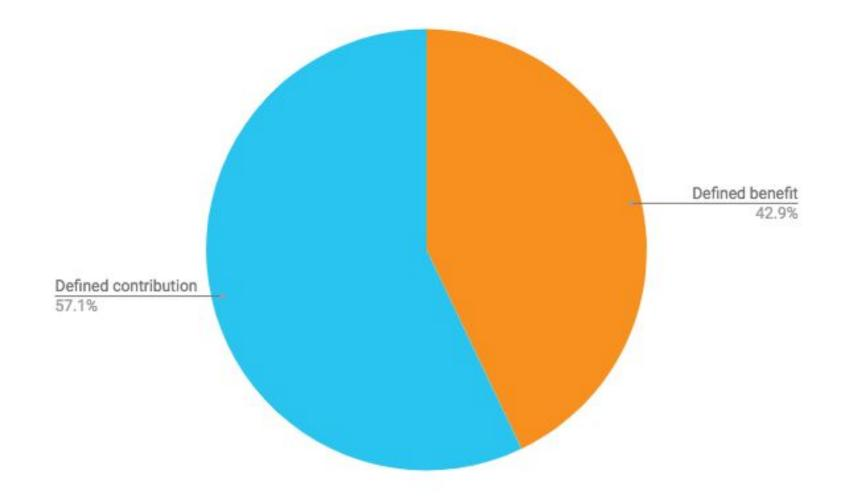


IF OFFERED, PENSION OR RRSP?





IF PENSION OFFERED, DB OR DC?



ARIO NONPROFIT NETWORK

ONN MEMBERSHIP + SERVICES STRONGER TOGETHER.



We've got your back for everything your nonprofit organization needs with these programs designed for nonprofits.

PROGRAMS CREATED WITH THE SECTOR, FOR THE SECTOR.

ONN EMPLOYEE BENEFITS PROGRAM





C[**ONN**]**ECT** NONPROFIT JOBS

ONN INSURANCE PROGRAM





JOIN US

Become an ONN member: theonn.ca/membership

Subscribe for news and updates: theonn.ca/subscribe





f Ontario Nonprofit Network



OUR OUR OUR REGULATORY ENVIRONMENT